

SWING TURNSTILE



Model DS205A

Swing Turnstile

One pcs DS205A swing turnstile support 900mm arm, which design for wide passageway, wheelchair, pedestrian with large luggage can pass.

It has only 168mm cabinet, ideal for installation in any narrow place, e.g.: building, dormitory, supermarket, mall, shop etc. The turnstile's body is robust, rigid, anti-rust, waterproof, and durable.

Features

- Two way or one way working.
- Passage width can be 900mm.
- Lower power consumption.
- Low noise, system runs smoothly.
- Fire safety requirements, arms open automatically.
- Easy to install and maintain.
- Indoor or outdoor settings with shelter.
- 3 years warranty support.

Customized Service

- Appearance color can be customized based on installation environment.
- Dimensions can be customized to meet your request.
- Logo can be customized.
- Arm width optional.
- Infrared sensor optional:
 *Infrared in front, people no need to swipe card when entry, the door will open automatically when infrared is sensed.

* Infrared in behind, when people exit, the door will automatically open when infrared is sensed.

* Infrared in middle (up or down optional), when adults or children stands in the middle, the anti-pinch function will prevent from being hit.

- Radar optional.
- Picture: high resolution and scene picture can be customized.

0



Logo Custom



Infrared Sensor Optional

\square	•	
•	900mm	

Wide Passage



Slim Cabinet



Fire Safety Requirements, Arms Open Automatically



Anti-pinch Function




Specifications					
Model No.	DS205A		Operation Voltage	24V DC	
Туре	Swing Turnstile Gate		Power Consumption	40W	
Brand	Daosafe		Operation Temperature	–15 °C – 60 °C	
Framework Material 304 Full Stainless Steel			Operation Humidity	0 ~ 95% (No freeze)	
Dimension			IP Level	IP54	
Net Weight			Working Environment	Indoor / Outdoor (shelter)	
Passage Width<900mmPassing DirectionSingle directional / Bi-directional			Flow Rate	40 people per minute	
			Infrared Sensor	Optional	
MCBF	10 million		Emergency	Automatic arm open when power off	
Power Supply AC220V/110V, 50/60Hz		Communication	Dry contact, Relay signal, RS485		

Optional Models



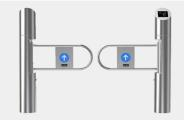
DS205(infrared optional)



DS205A(infrared optional)



DS205B(card, infrared optional)



DS205C(card, infrared optional)



DS205D(card, infrared, with railing)



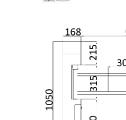
DS205E(card, infrared, with railing)



DS205F(QR code, infrared, with railing)



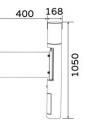


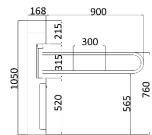


Ŀ

1050



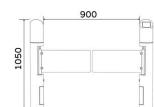


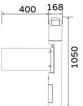


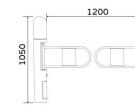
900

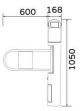


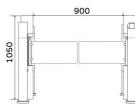
168

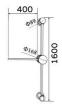






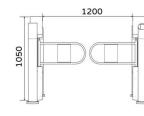


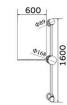


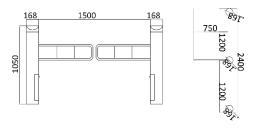


1000

1000







Ξ

a